# **Naviance 101 for Seniors**

### **Naviance Student Login – ALWAYS Login using CLEVER**

## Website to login

- Go to: <a href="https://student.naviance.com/tuckerhs">https://student.naviance.com/tuckerhs</a> or <a href="https://student.naviance.com/druidhhs">https://student.naviance.com/druidhhs</a>
- 2. Enter zip code for school
  - a. 30345- Lakeside High School
  - b. 30084 Tucker High School
  - C. 30307 Druid Hills High School
- 3. Click "Login with Clever"
- 4. Log into your Active Directory Clever account
- 5. Type in "Naviance" in search bar OR scroll down until you see the CTAE Directory & click the Naviance App

6. A window will open and you've successfully 🚅 💴 Naviance



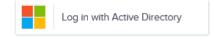
## **OR**

#### **Chromebook Login**

Log into Launchpad



2. Log into your Active Directory Clever account



Welcome to Naviance Studen

3. Type in "Naviance" in search bar OR scroll down until you see the CTAE Directory & click the Naviance App

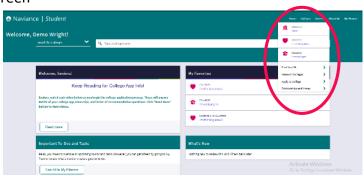
4. A window will open and you've successfully Pariance

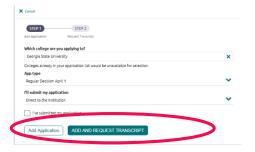


# **Naviance 101 for Seniors**

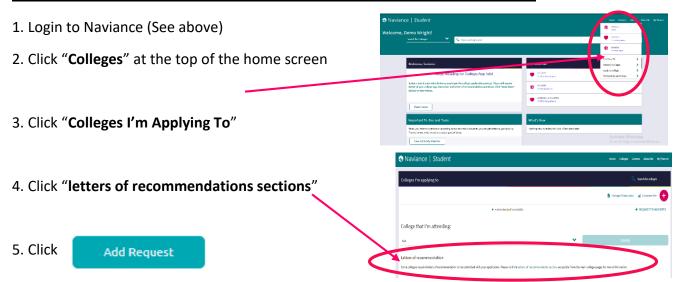
### **How to "Request a Transcript"**

- 1. Login to Naviance (See above)
- 2. Click "Colleges" at the top of the home screen
- 3. Click "Colleges I'm Applying To"
- 4. Click
- 5. Select
  - a. College applying to
  - b. Method of application submission
  - c. Check box if you have submitted an application
  - d. Select to send Transcript
    - i. Initial/Midyear
- 6. Click "Add and Request Transcript"





## **How to "Request a Letter of Recommendation"**



6. Select teacher(s) and which applications for the recommend

